# GLASS WALL & MOSAIC - GLASS SOLIDS & BLENDS

### AMERICAN OLEAN®



## COLOR APPEAL<sup>™</sup>

Color Appeal<sup>™</sup> revisits glass with updated colors, fresh sizes, and on-trend stone and glass blends. Color Appeal offers sophisticated range of both cool and warm neutrals as well as a vivid color group designed to add 'pop' to the hole color palette. Marbles and travertine are combined in harmonic blends with the neutral glass shades that perfectly complement each of the stone selections.

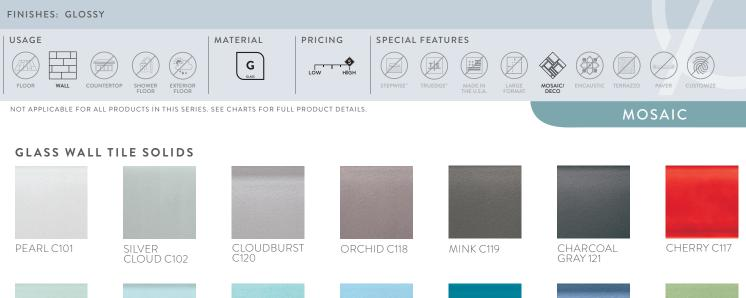


PROVEN IN TILE

Cover & Above Photos feature Color Appeal™ Canyon Trail Blend on the wall.

## COLOR APPEAL<sup>™</sup> GLASS WALL & MOSAIC - GLASS SOLIDS & BLENDS

## AMERICAN OLEAN














HAWAIIAN OCEAN C125






GRASSHOPPER


### 1 x 1 GLASS MOSAIC BLENDS



SEA PEARL BLEND C128




PEARL C101




CHERRY C117



**BLUE MOON BLEND C130** 




MOONLIGHT C106







SAND STORM BLEND C133




FOUNTAIN BLUE C108




MIDNIGHT SKY BLEND C135




POWDER C109



SILVER SPRING BLEND C134



DUSK C110



LIME GREEN C124





VISIT AMERICANOLEAN.COM/WHYTILE FOR A COMPLETE LIST OF QUALIFICATIONS AND EXCLUSIONS.



## AMERICAN OLEAN®

### FINISHES: GLOSSY



NOT APPLICABLE FOR ALL PRODUCTS IN THIS SERIES. SEE CHARTS FOR FULL PRODUCT DETAILS.

### 3 x RANDOM GLASS & NATURAL STONE MOSAIC BLENDS



SEA CLIFF BLEND C141



CANYON TRAIL BLEND C138



MOUNTAIN MORNING BLEND C140



TORTOISE SHELL BLEND C139

## 5/8 x RANDOM GLASS & NATURAL STONE MOSAIC BLENDS



PEBBLE BEACH BLEND C137

PACIFIC COAST BLEND C136



PEBBLE BEACH BLEND C137



SEA CLIFF BLEND C141



CANYON TRAIL BLEND C138



MOUNTAIN MORNING BLEND C140



TORTOISE SHELL BLEND C139







VISIT AMERICANOLEAN.COM/WHYTILE FOR A COMPLETE LIST OF QUALIFICATIONS AND EXCLUSIONS.



## AMERICAN OLEAN®

### FINISHES: GLOSSY



NOT APPLICABLE FOR ALL PRODUCTS IN THIS SERIES. SEE CHARTS FOR FULL PRODUCT DETAILS.

1 x 1 MOSAIC & RANDOM INTERLOCKING	COMPONENTS / USAGE
Sea Pearl Blend C128	Pearl C101-33%, Vintage Mint C107-34%, Fountain Blue C108-33%
lue Moon Blend C130	Pearl C101-33%, Powder C109-34%, Dusk C110-33%
and Storm Blend C133	Oxford Tan C103-25%, Plaza Taupe C105-25%, Cloud Cream C104-34%
ilver Spring Blend C134	Silver Cloud C102-34%, Pearl C101-33%, Charcoal Gray C121-33%
Aidnight Sky Blend C135	Cloudburst C120-30%, Charcoal Gray C121-30%, Silver Cloud C102-30%, Slate C122-10%
/8 x RANDOM & 3 x RANDOM GLASS & NATURAL STONE BLENDS	COMPONENTS / USAGE
acific Coast Blend C136	Pearl C101-33%, Moonlight C106-33%, Botticino Marble-34%
bble Beach Blend C137	Emperador Dark-33%, Emperador Light-33%, Cloud Cream C104-34%
anyon Trail Blend C138	Cloud Cream C104-25%, Oxford Tan C103-25%, Copper Brown C114-25%, Noce Travertine-25%
ortoise Shell Blend C139	Mink C119-25%, Sable C113-25%, Oxford Tan C103-25%, Emperador Dark-25%
Aountain Morning Blend C140	Silver Cloud C102-33%, Mink C119-33%, Chenile White 34%
a Cliff Blend C141	Cloudburst C120-33%, Charcoal Gray C121-33%, Silver Screen Marble-34%



VISIT AMERICANOLEAN.COM/WHYTILE FOR A COMPLETE LIST OF QUALIFICATIONS AND EXCLUSIONS.

## COLOR APPEAL

### GLASS WALL & MOSAIC - GLASS SOLIDS & BLENDS

## AMERICAN OLEAN®

### FINISHES: GLOSSY



NOT APPLICABLE FOR ALL PRODUCTS IN THIS SERIES. SEE CHARTS FOR FULL PRODUCT DETAILS.

### SIZES

		THICKNESS	SQ. FT./ CARTON	PIECES/ CARTON
4 x 12 Wall Tile	3-7/8" x 11-3/4" (9.80 cm x 29.80 cm)	5/16"	6.60	20
2 x 8 Wall Tile	1-7/8" x 7-7/8" (4.80 cm x 19.80 cm)	5/16"	6.60	60
3 x 6 Wall Tile	2-7/8 x 5-7/8" (7.30 cm x 14.80 cm)	5/16"	4.00	32
1 x 1 Glass Mosaic** (Mesh-mounted)	11-3/4" x 11-3/4" Sheet (29.80 cm x 29.80 cm Sheet)	5/16"	10.00	10
] 3 x Random Glass ] & Stone Mosaic* ] (Mesh-mounted)	12-3/4" x 11-3/4" Sheet (32.39 cm x 29.80 cm Sheet)	5/16"	9.50	10
5/8 x Random Glass & Stone Mosaic * (Mesh-mounted)	11-3/4" x 12-1/2" Sheet (29.80 cm x 31.75 cm Sheet)	5/16"	10.00	10

\* Available in blends only.

\*\* Available in solid colors C101, C106, C108, C109, C110, C117, C124 and blends C128, C130, C133, C134, C135

### APPLICATIONS

	TARGET DCOF WET	SUITABLE
Dry & Level – Interior Floor	N/A	
Wet & Level – Interior Floor	≥ 0.42	
Shower Floors (Residential or Light Commercial)	≥ 0.42	
Exterior Floor Applications (including patios, pool decking & other wet areas with minimal footwear)	≥0.60	
Ramps & Inclines	≥ 0.65	
Walls/Backsplashes	N/A	•
Countertops	N/A	
Pool Linings	N/A	•

A DCOF value of  $\geq$  0.42 is the standard for tiles specified for level interior spaces expected to be walked upon when wet, as stated in ANSI A137.1-A326.3. For more information about DCOF and the DCOF AcuTest<sup>™</sup>, visit americanolean.com/DCOF.

#### APPLICATION NOTES:

Suitable for exterior applications (provided it is noted as suitable in the applications chart above) in freezing and non-freezing climates, when proper installation methods are followed.

\* Glass & Stone blends are not recommended for pool use. C117 Cherry and C125 Hawaiian Ocean are not recommended for exterior use.

### INSTALLATION

Grout Joint Recommendation	Shade V	ariation
Wall: 1/8"	LOW	RANDOM
Mosaic: 1/8"	(V1-Solids)	(V4-Blends)

MOSAIC

### **PERFORMANCE CHARACTERISTICS**

	ASTM#	WALL RESULT
Water Absorption	C373	< 0.5%
Breaking Strength	C648	> 100 lbs
Scratch Hardness	MOHS	4.0
Chemical Resistance	C650	Resistant

For additional information on test results, visit us at: americanolean.com/information/TestResults.

### NOTES

Since there are variations in all glass products, tile and trim supplied for your particular installation may not match samples. Final confirmation should be made from actual tiles and trim prior to installation. Manufactured in accordance with ANSI A137.2 standards.Not for use on ramps. Water, oil, grease, improper drainage and certain footwear can create slippery conditions. Floor applications expected to be exposed to these conditions require extra caution in product selection.

To achieve optimal results, all tile should be selected from multiple cartons and shading and graphic arrangement planned prior to installation.

For additional information refer to "Factors to Consider" at: americanolean.com/Factors. Use of a white latex modified thin-set is recommended for installation.



