





# SUBTLE STRANDS™

COLORBODY™ PORCELAIN

## AMERICAN OLEAN®

#### FINISHES: MATTE

































NOT APPLICABLE FOR ALL PRODUCTS IN THIS SERIES. SEE CHARTS FOR FULL PRODUCT DETAILS.

CONCRETE LOOK

#### FLOOR TILE








**DUNE SS36** 



BREEZE SS37



STONE SS38



CHARCOAL SS39

### 3 x 3 MOSAIC - 12 x 12 SHEET




CHALK SS35




DUNE SS36



BREEZE SS37



STONE SS38



CHARCOAL SS39

















## SUBTLE STRANDS™

## AMERICAN OLEAN®

#### FINISHES: MATTE

USAGE

















PRICING

#### SPECIAL FEATURES

















NOT APPLICABLE FOR ALL PRODUCTS IN THIS SERIES. SEE CHARTS FOR FULL PRODUCT DETAILS.

## **CONCRETE LOOK**

#### SIZES

		THICKNESS	SQ. FT./ CARTON	PIECES/ CARTON
24 x 24 Floor Tile	23-3/8" x 23-3/8" (59.44 cm x 59.44 cm)	5/16"	15.21	4
12 x 24 Floor Tile	11-5/8" x 23-3/8" (29.56 cm x 59.44 cm)	5/16"	17.02	9
3 x 3 Mosaic (Mesh-mounted)	12" x 12" Sheet (30.48 cm x 30.48 cm Sheet)	5/16"	7.00	7

#### **APPLICATIONS**

	TARGET DCOF WET	SUITABLE
Dry & Level – Interior Floor	N/A	•
Wet & Level – Interior Floor	≥ 0.42	•
Shower Floors – Standard Center Drain (Residential or Commercial)	≥ 0.42	•
Shower Floors – Linear Drain	≥ 0.42	•
Exterior Floor Applications (including patios, pool decking & other wet areas with minimal footwear)	≥ 0.60	
Ramps & Inclines	≥ 0.65	
Walls/Backsplashes	N/A	•
Countertops	N/A	•
Pool Linings	N/A	•

A DCOF value of ≥ 0.42 is the standard for tiles specified for level interior spaces expected to be walked upon when wet, as stated in ANSI A137.1-A326.3. For more information about DCOF and the DCOF AcuTest\* visit americanolean.com/DCOF.

#### APPLICATION NOTES:

Suitable for exterior applications (provided it is noted as suitable in the applications chart above) in freezing and non-freezing climates, when proper installation methods are followed.

\* 3 x 3 Mosaic tile only.

#### **FEATURES**



MADE IN THE U.S.A.



REVEAL IMAGING®







All or select items within this series meet the requirements for these qualifications For more information visit americanolean.com.

#### TRIM

		NUMBER	PIECES/ CARTON
Floor Bullnose	3 x 24	P43F9	10
Cove Base	6 x 12	P36C9	22
Cove Base Outcorner	1 x 6	PC36C9	15

Cove base trim is intended to coordinate with floor tile in the standard 90-degree installation

#### INSTALLATION

Grout Joint Recommendation	Shade Variation
Floor: 1/8" (3/16" when multiple sizes are installed in a modular pattern, and/ or when installing tile with a length 15" or greater in a staggered brick-joint pattern; overlap should not exceed 33%.)  Mosaic: 1/8"	MEDIUM (V2)

### PERFORMANCE CHARACTERISTICS

	ASTM#	RESULTS	
Water Absorption	C373	< 0.5%	
Breaking Strength	C648	> 275 lbs.	
Scratch Hardness	MOHS	8.0	
Chemical Resistance	C650	Resistant	

For additional information on test results, visit us at: americanolean.com/information/TestResults.

#### **DURABILITY**

#### Floor Surface Wear Resistance

1	Residential Bathrooms	3	All Residential / Light Commercial
2	All Residential Areas	4	All Residential / Commercial

#### **NOTES**

Since there are variations in all fired ceramic and natural products, tile and trim supplied for yo particular installation may not match samples. Final confirmation should be made from actual tiles and trim prior to installation. Manufactured in accordance with ANSI A137.1 standards.

 $Not for use on ramps. \ Water, oil, grease, improper drainage and certain footwear can create slippery$ conditions. Floor applications expected to be exposed to these conditions require extra caution in product selection.

For additional information refer to "Factors to Consider" at: americanolean.com/Factors.

To achieve optimal results, all tile should be selected from multiple cartons and shading and graphic arrangement planned prior to installation.

 $Special\ consideration\ needs\ to\ be\ given\ when\ installing\ tiles\ greater\ than\ 15\ inches.\ \ Please\ refer\ to$ americanolean.com/LargeTiles for more information

Special care should be taken when grouting with dark pigmented colors. A grout release is recommended to prevent finely powdered pigments from lodging in the pores of the surface. Use of a latex modified thin-set is recommended for installation.



