



**STONE LOOK** 

ASSEMBLE<sup>M</sup>

STONE ATTACHÉ™ COLLECTION - COLORBODY™ PORCELAIN

B datile MAGINE WHAT/S POSSIBLE

# ASSEMBLE™

STONE ATTACHÉ™ COLLECTION - COLORBODY™ PORCELAIN

## Gather Up Glamour

With Assemble<sup>™</sup>, every piece comes together to create the perfect design. This collection is comprised of stone-looks that construct unique visuals. Offered in large-format sizes and grey tones, Assemble provides a contemporary and modern expression to your space.

- DIMENSIONAL DEPTH
  - This unique look combines terrazzo an agglomerated visual to the beauty of Natural Stone
  - Floor tile offered in two different finishes
- SEAMLESS DESIGN
  - Large-format sizes in 30 x 60 and 30 x 30 generate an uninterrupted look
  - Coordinating 2 cm paver tiles in a 32 x 32 size integrate the indoors with the outdoors

STONE

USAGE









































PRODUCT DETAILS

# ASSEMBLE™

## STONE ATTACHÉ™ COLLECTION - COLORBODY™ PORCELAIN

| SIZES:

30 x 60 32 x 32 Floor Tile Paver Tile 30 x 30 Floor Tile

12 > Flo

12 x 24 Floor Tile 2 x 2 Mosaic (Mesh-Mounted)

FINISHES: MATTE


### **COLOR PALETTE**







FLOOR TILE








PROXY AS10


MAGISTRATE AS11

EMISSARY AS12

## 2CM FLOOR TILE - TEXTURED








PROXY AS10


MAGISTRATE AS11

EMISSARY AS12

### 2 x 2 MOSAIC







PROXY AS10

MAGISTRATE AS11

EMISSARY AS12

















SLIP RESISTANT

STAINPROOF

SCRATCH-RESISTANT

## ASSEMBLE™

#### STONE ATTACHE™ COLLECTION - COLORBODY™ PORCELAIN

#### SIZES

		Thickness	Sq. Ft./ Carton	Pieces/ Carton
30 x 60 Floor Tile	(29-1/2" x 59-1/16") (74.90 cm x 150.00 cm)	7/16"	24.22	2
32 x 32 Paver Tile	(31-5/16" x 31-5/16") (79.50 cm x 79.50 cm)	13/16" (2 cm)	6.89	1
30 x 30 Floor Tile	(29-3/8" × 29-3/8") (74.50 cm × 74.50 cm)	3/8"	12.12	2
12 x 24 Floor Tile	(11-11/16" × 23-7/16") (29.65 cm × 59.50 cm)	3/8"	11.64	6
	(11-11/16" x 11-11/16" Sheet) ) (29.65 cm x 29.65 cm Sheet)	3/8"	3.88	4

#### **APPLICATIONS**

	Target DCOF wet	Suitable
Dry & Level – Interior Floor	N/A	<b>✓</b>
Wet & Level – Interior Floor	≥ 0.42	<b>✓</b>
Shower Floors (Residential or Light Commercial)	≥ 0.42	<b>/</b> *
Exterior Floor Applications (including pool decking & other wet areas with minimal footwear)	≥ 0.60	<b>/</b> **
Ramps & Inclines	≥ 0.65	
Walls/Backsplashes	N/A	<b>✓</b>
Countertops	N/A	<b>✓</b>
Pool Linings	N/A	<b>/</b> *

A DCOF value of ≥0.42 is the standard for tiles specified for level interior spaces expected to be walked upon when wet, as stated in ANSI A137.1-A326.3. For more information about DCOF and the DCOF AcuTest™, visit daltile.com/DCOF.

#### APPLICATION NOTES:

Suitable for exterior applications in freezing and non-freezing climates, when proper installation methods are followed.

- \* Mosaic tile only
- \*\* 2 cm only

#### INSTALLATION

Grout Joint Recommendation	Shade Variation		
Floor: 1/8" (3/16" when installing tile with a length 15" or greater in a staggered brickjoint pattern; overlap should not exceed 33%.)	Random (V4)		
Mosaic: 1/8"			

#### PERFORMANCE CHARACTERISTICS

	ASTM#	Floor Result	Mosaic Result
Water Absorption	C373	< 0.5%	< 0.5%
Breaking Strength	C648	> 275 lbs > 1000 lbs (2cm)	> 275 lbs
Scratch Hardness	MOHS	8.0	8.0
Chemical Resistance	C650	Resistant	Resistant
Abrasion Resistance	C1027	N/A	N/A

For additional information on test results, visit us at: daltile.com/information/TestResults.

#### NOTES

Since there are variations in all fired ceramic and natural products. tile and trim supplied for your particular installation may not match samples. Final confirmation should be made from actual tiles and trim prior to installation. Manufactured in accordance with ANSI A137.1

Not for use on ramps. Water, oil, grease, improper drainage and certain footwear can create slippery conditions. Floor applications expected to be exposed to these conditions require extra caution in product selection.

For additional information refer to "Factors to Consider" at: daltile.com/Factors.

Special consideration needs to be given when installing tiles greater than 15 inches. Please refer to daltile.com/LargeTiles for more

Manufacturer Advisory: All tile is measured by the DCOF AcuTest™ method. Tiles with DCOF values < 0.42 are not recommended for use in areas with wet or slippery conditions. For more information, see ANSI standard A137.1 section 6.2.2.1.10, available at www.tileusa.com.

Special care should be taken when grouting with dark pigmented colors. A grout release is recommended to prevent finely powdered pigments from lodging in the pores of the surface. Use of a latex modified thin-set is recommended for installation.





All or select items within this series meet the requirements for these qualifications. For more product information, visit daltile.com.





7834 C.F. Hawn Freeway, Dallas, Texas 75217 | 1.800.933.TILE

To view the complete collection of Daltile® products and information, visit our website at daltile.com.

