





FINISHES: ABRASIVE | GLOSSY

6 x 6 WALL TILE - ABRASIVE









SEA BREEZE 1174


COBALT DM14

SAPPHIRE SKY DM70

BLACK K111


COORDINATING COLORS

6 x 6 WALL TILE - GLOSSY









SEA BREEZE 1174

COBALT DM14

SAPPHIRE SKY DM70

BLACK K111













COLOR WHEEL™SPLASH

GLAZED CERAMIC



FINISHES: ABRASIVE | GLOSSY

6 x 6 BULLNOSE - GLOSSY







BLACK K111

2 x 6 BULLNOSE - GLOSSY

SEA BREEZE 1174



6 x 6 BULLNOSE - ABRASIVE



2 x 6 BULLNOSE - ABRASIVE



COLOR WHEEL™SPLASH

GLAZED CERAMIC

SIZES

	Thickness	Sq. Ft./Carton	Pieces/Carton
6 × 6 (6" × 6") Wall Tile (15.31 cm × 15.31 cm)	5/16" 7.90 mm	12.50	50

APPLICATIONS

	Target DCOF wet	Suitable
Dry & Level – Interior Floor	N/A	
Wet & Level – Interior Floor	≥ 0.42	
Shower Floors – Linear Drain or Standard Center Drain (Residential only)	≥ 0.60	√ *
Exterior Floor Applications, (including pool edges, pool steps & other wet areas with minimal footwear)	≥ 0.60	√ *
Ramps & Inclines	≥ 0.65	
Walls/Backsplashes	N/A	✓
Countertops	N/A	
Pool Linings	N/A	~
Pool Steps	N/A	√ *

A DCOF value of \geq 0.42 is the standard for tiles specified for level interior spaces expected to be walked upon when wet, as stated in ANSI A137.1-A326.3. For more information about DCOF and the DCOF AcuTest $^{"}$, visit daltile.com/DCOF.

APPLICATION NOTES:

Suitable for exterior applications (provided it is noted as suitable in the applications chart above) in non-freezing climates, when proper installation methods are followed.

* Abrasive finish only.

INSTALLATION

Grout Joint Recommendation	Shade Variation		
1/16"	Low (V1)		

MUNSELL & LRV	Glossy		Abrasive
	MUNSELL	MUNSELL LRV	
		Illuminate-OBS: F02-02 (CWF)	Illuminate-OBS: F02-02 (CWF)
SEA BREEZE 1174	5.8PB 3.6/5.6	9.1	11.2
COBALT DM14	9.9PB 2.5/4.4	4.7	5.8
SAPPHIRE SKY DM70	7.6PB 3.2/4.4	7.0	9.4
BLACK K111	10.0B 2.6/0.1	5.0	6.2



TRIM

Type	Number	Size	Pieces/Carton
Radius Bullnose	A4200	2 x 6	100
Radius Bullnose	A3602	6 x 6	44

Available in both glossy and abrasive finish.

PERFORMANCE CHARACTERISTICS

	ASTM#	Result
Water Absorption	C373	< 20.0%
Breaking Strength	C648	120 - 230 lbs
Scratch Hardness	C1895	4.0 - 6.0
Chemical Resistance	C650	Resistant

For additional information on test results, visit us at: daltile.com/information/TestResults.

DURABILITY

Floor Surface Wear Resistance		oor Surface Wear Resistance	
	1	Residential Bathrooms (3)	All Residential / Light Commercial*

2 All Residential Areas 4 All Residential / Commercial

NOTES

Since there are variations in all fired ceramic products, tile and trim supplied for your particular installation may not match these samples. Final color selection should be made from actual tiles and trim and not from tile samples or color reproductions. Manufactured in accordance with ANSI A137.1 standards.

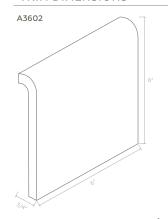
Water, oil, grease, etc. create slippery conditions. Floor applications with exposure to these conditions require extra caution in product selection. Abrasive surface is not suitable for use on ramps.

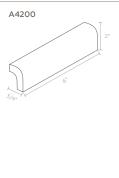
For additional information refer to "Factors to Consider" at daltile.com/Factors.

Special care should be taken when grouting, a grout release is recommended to prevent finely powdered pigments from lodging in the pores of the tile surface.

It is necessary to follow the proper procedures and recommendations from the grout and maintenance products' manufactures.

TRIM DIMENSIONS





7834 C.F. Hawn Freeway, Dallas, Texas 75217 | 1.800.933.TILE

To view the complete collection of Daltile® products and information, visit our website at daltile.com.







^{*} Abrasive finish only.