











WHAT IF...

What if tile was less of a mess to install and tile spacers & lippage concerns were a thing of the past?

What if you could install tile directly over your existing floor and you could have the beauty & performance of **real** tile – with the speed and ease of installing a simple floating floor? All with the security of a limited **lifetime warranty**.

THAT WOULD CHANGE **EVERYTHING.**





A **REVOLUTION** IN TILE FROM THE LEADER IN LUXURY.

For more than 70 years, Daltile has been the premier manufacturer of tile in the industry. Our wide range of products — in all styles and designs — has made us experts in the porcelain tile category. And it has also made us the **only one who can revolutionize it**.

INTRODUCING REVOTILE™.

This true floating floor is made with real porcelain tile in ultra-realistic wood, stone, marble, and concrete looks.

RevoTile features ClicFit[™] Technology, a unique locking system derived from the Uniclic[®] profile, the groundbreaking technology developed by the leader in locking systems and our parent company, Mohawk Industries, ensuring the ultimate quality and performance in design.

It's beautiful. It's durable. And it installs over twice as fast as traditional tile.

OVER 2X EFASTER

IN JUST 3 EASY STEPS!









- NO MORTAR, NO MESS
- **EASY TO CUT** JUST SCORE & SNAP
- INSTALL AND GROUT THE SAME DAY NO RETURN TRIP
- **EASY TO REMOVE** FOR REPAIR
- **CONSISTENT** ALIGNMENT & NO LIPPAGE, WITHOUT SPACERS
- **■** WORKS OVER **UNDERFLOOR HEATING SYSTEMS**
- **■** SIMPLY TEAR OUT TO **UPDATE**
- PERFECT FOR SECOND STORY FLOORS **REDUCED SOUND TRANSMISSION**
- **I NO ACCLIMATION** REQUIRED⁺

PLUS!

INSTALL DIRECTLY OVER MOST FLOORS LIKE EXISTING TILE, HARDWOOD, LAMINATE, VCT AND VINYL.

 $[^]st$ When compared to installing 300 sq. ft., 6 x 24 porcelain tile with a three-man crew using typical trade installation practices and tools, and a three-hour rapid dry mortar cure.

⁺Does not require acclimation if stored and installed in non-freezing temperatures. See installation instructions for full details





LOVE

BEAUTY OF **REAL** PORCELAIN TILE UNMATCHED **DURABILITY**



SLIP RESISTANT

Tile rated at a 0.42 DCOF or greater when wet will help keep your feet firmly planted on the ground.



WATERPROOF

Spills and puddles are no match for porcelain tile; even if they sit for awhile your floors are impervious to liquid.



STAINPROOF

Because of its low porosity, porcelain does not stain. Even coffee, wine and the muddiest messes cannot touch it.



DENTPROOF

With innate durability and exceptional strength, dents and dings are no longer a worry.

PLUS – REVOTILE FEATURES AN EVEN GREATER BREAKING STRENGTH AND HIGHER IMPACT RESISTANCE COMPARED TO TRADITIONAL TILE.



SCRATCH-RESISTANT

Naturally scratch-resistant, tile continues to look good even after years of heavy traffic.



FIRE-RESISTANT

Noncombustible, tile will not burn, melt or give off toxic fumes when it is exposed to fire.



SIMPLICLEAN™

All tile is easy to clean with a broom, vacuum or wet mon.



LIMITED LIFETIME RESIDENTIAL WARRANTY

RAPIDPREP[™] Underlayment and **RAPID**GROUT[™] are required for installation to comply with warranty.

For warranty details

Visit the Why Tile page at **daltile.com** for a complete list of qualifications and exclusions.

TOASTED PECAN RV76



MAPLEWOOD RV77



DRIFTWOOD RV81



PROVENCE BROWN RV82



WHITEWASH RV78




FRENCH PRESS RV80



DARK WALNUT RV83



HARBOR GREY RV84



GROUT CHART KEY

O TOP - COORDINATING

MIDDLE - LIGHT

BOTTOM - DARK

SIZES

		Grout Joint	Thickness	Sq. Ft./ Carton	Pieces/ Carton
6 x 36 Floor Tile	(5-7/8" x 35-3/8") (15.00 cm x 89.80 cm)	1/8"	1/2"	10.15	7

INSTALLATION - 6 x 36 WOOD LOOK

 Pattern Recommendation*
 Shade Variation

 Floor 6 x 36: 33% Offset
 High (V3)
 Random (V4)

 (RV80, RV81, RV82, RV83 & RV84)
 (RV76, RV77 & RV78)

For general RevoTile specifications, turn to page 16.

^{*}Straight grid installation is not approved for RevoTile.

PERSPECTIVE GREY RV70



SPICED WALNUT RV72



MISSION ELM RV73



GOLDENHURST RV71



TOASTED BROWN RV74



ANTIQUITY WHITE RV75





CALACATTA MARBLE QC01**




EXQUISITE GREY RV51***



ENCHANTING MARBLE RV52***



CALACATTA MARVEL RV53***



*Available in Matte and Polished finishes. **Available in Polished finish only. ***Available in Matte finish only.

GROUT CHART KEY

\bigcirc	TOP - COORDINATING
\bigcirc	MIDDLE - LIGHT

BOTTOM - DARK

SIZES						
			Grout Joint	Thickness	Sq. Ft./ Carton	Pieces/ Carton
	6 x 24 Floor Tile▼	(6-3/16" x 23-7/8") (15.66 cm x 60.60 cm)	3/16"	7/16"	10.20	10

INSTALLATION - 6 x 24 WOOD LOOK	
Pattern Recommendation*	Shade Variation
Floor 6 x 24: 33% Offset / 50% Offset	High (V3)

▼ Wood Look * Straight grid installation is not approved for RevoTile.

For general RevoTile specifications, turn to page 16.

SIZES

		Grout Joint	Thickness	Sq. Ft./ Carton	Pieces/ Carton
12 x 24 Floor Tile*	(11-3/4" x 23-1/2") (29.86 cm x 59.74 cm)	1/8"	1/2"	9.60	5

INSTALLATION - 12 x 24 MARBLE LOOK

Shade Variation Pattern Recommendation*

Floor 12 x 24: 33% Offset / 50% Offset



* Marble Look * Straight grid installation is not approved for RevoTile.
--

For general RevoTile specifications, turn to page 16.

High (V3)

CLIFF STONE QC02



TOWER WHITE RV60 GRAPHITE RV61





SHAKER BEIGE RV65

D145

D196

D160



HEARTHSTONE RV62



SAND DOLLAR RV63

D196

D152


D160



□ CONCRETE LOOK - MATTE FINISH ONLY

12 x 24 CLICK FLOOR TILE

POWER GREY RV90



GROUT CHART KEY

O TOP - COORDINATING

MIDDLE - LIGHT

BOTTOM - DARK

SIZES

 Grout Joint
 Thickness
 Sq. Ft./ Carton
 Pieces/ Carton

 12 x 24 Floor Tile⁺
 (11-3/4" x 23-1/2") (29.86 cm x 59.74 cm)
 1/8"
 1/2"
 9.60
 5

+ Stone & Concrete Look For general RevoTile specifications, turn to page 16.

INSTALLATION - 12 x 24 STONE & CONCRETE LOOK

Pattern Recommendation*

Shade Variation

Floor 12 x 24: 33% Offset / 50% Offset

High (V3)

For general RevoTile specifications, turn to page 16.

^{*} Straight grid installation is not approved for RevoTile.

REALLY EASY TO INSTALL.

Take out the guess work with these approved accessories!



RAPIDPREP" UNDERLAYMENT

RAPIDPREP Underlayment acts as a barrier, providing shock absorption and support to the entire floor. It's easy to install with a fast, simple fanfold design.

- Cuts Easily With A Utility Knife
- Reduces Transmission Sounds In The Room Below
- Added Water Barrier Protection

RAPIDGROUT**

RAPIDGROUT is a premium, pre-mixed water-based flexible grout offering the ultimate in color accuracy, water resistance, stain and crack protection.

- Superior Stain Resistance
- Installs Up To 50% Faster Than Traditional Grouts
- Never Needs To Be Sealed
- Water-Tight Performance
- Consistent Color From Pail To Pail
- Antimicrobial Protection



^{*} REQUIRED FOR INSTALLATION TO COMPLY WITH WARRANTY.

PERFORMANCE CHARACTERISTICS

Dimensions 1.5 mm - 3.9 ft x 25.7 ft Moisture Protection < 0.18 pounds / 24 hr / 1,000 sq.ft Transmission Sound Insulation IIC ~ 64 / STC ~ 63 / DELTA 21* Thermal Insulation R-Value 6.6 per inch Smoothing 1 mm Compression Strength > 65 PSI Safety Odorless, non-toxic Underfloor Heating Compatible		
Transmission Sound Insulation IIC ~ 64 / STC ~ 63 / DELTA 21* Thermal Insulation R-Value 6.6 per inch Smoothing 1 mm Compression Strength > 65 PSI Safety Odorless, non-toxic	Dimensions	1.5 mm – 3.9 ft x 25.7 ft
Thermal Insulation R-Value 6.6 per inch Smoothing 1 mm Compression Strength > 65 PSI Safety Odorless, non-toxic	Moisture Protection	< 0.18 pounds / 24 hr / 1,000 sq.ft
Smoothing 1 mm Compression Strength > 65 PSI Safety Odorless, non-toxic	Transmission Sound Insulation	IIC ~ 64 / STC ~ 63 / DELTA 21*
Compression Strength > 65 PSI Safety Odorless, non-toxic	Thermal Insulation	R-Value 6.6 per inch
Safety Odorless, non-toxic	Smoothing	1 mm
	Compression Strength	> 65 PSI
Underfloor Heating Compatible	Safety	Odorless, non-toxic
	Underfloor Heating	Compatible

^{*} Tested with 6 x 24 Click Floor Tile on 6" Slab with Drop Ceiling.

COVERAGE CHART (SQ. FT.) 9 LB. UNIT

TILE SIZE	JOINT	WIDTH
	1/8"	3/16"
$1^n\times 1^n\times 1^n$	16	-
2" × 2" × 1/4"	32	-
3" x 6" x 5/16"	53	36
4" x 4" x 5/16"	53	36
41/4" × 41/4" × 5/16"	54	36
$4^{\shortparallel}\times8^{\shortparallel}\times7/2^{\shortparallel}$	47	32
6" x 6" x 1/2"	47	32
8" x 8" x ¾s"	84	56
12" x 12" x ³ / ₈ "	126	84
13" x 13" x 3%"	137	91
16" x 16" x ¾"	168	112
18" x 18" x ³ / ₈ "	189	126
6" x 24" x 5/16"	119	80
6" x 36" x 5/16"	127	86
12" x 24" x 5/16"	197	132
24" x 24" x 3/8"	253	168

Average coverage per container - coverage will vary based on tile size, joint width. Not all products listed are available with $ClicFit^m$ technology.

CLIC-FIT INSTALL KIT



The install kit provides all the tools you need for a seamless installation.

Revo-Tile MALLET



The perfect tool to pair with your ClicFit® Install Kit to make installation a breeze.

F.A.S.T.™ UNDERLAYMENT TAPE



Foil Aluminum Sealing Tape Approved For Use On RapidPrep™ Underlayment.

For more information and installation instructions, visit: daltile.com/RevoTile

14

APPLICATIONS

	Target DCOF Wet	Suitable
Dry & Level – Interior Floor	N/A	~
Wet & Level – Interior Floor	≥ 0.42	√ *
Shower Floors (Residential or Light Commercial)	≥ 0.42	
Exterior Floor Applications (including pool decking & other wet areas with minimal footwear)	≥ 0.60	
Ramps & Inclines	≥ 0.65	
Walls/Backsplashes	N/A	
Countertops	N/A	
Pool Linings	N/A	

A DCOF value of \geq 0.42 is the standard for tiles specified for level interior spaces expected to be walked upon when wet, as stated in ANSI A137.1-A326.3. For more information about DCOF and the DCOF AcuTest", visit daltile.com/DCOF.

APPLICATION NOTES:

PERFORMANCE CHARACTERISTICS

	ASTM#	Result
Water Absorption	C373	< 0.5%
Breaking Strength	C648	> 475 lbs
Scratch Hardness	MOHS	8.0 (Matte) 6.0 (Polished)
Chemical Resistance	C650	Resistant

RevoTile features greater breaking strength and impact resistance than conventional porcelain tile. For additional information on test results, visit us at: daltile.com/information/TestResults.

DURABILITY

Floor Surface Wear Resistance

1 Re	esidential Bathrooms	3	All Residential / Light Commercial
2 Al	l Residential Areas	4	All Residential / Commercial

ACCESSORIES

For best results and warranty compliance, use of approved underlayment and grout are required. Available wherever RevoTile is sold. See installation instructions for more information.

Need help with installation?
For quick tips from our Expert Installation Team
Call 1-855-527-CLIC (2542)



or Visit us online at www.Daltile.com/RevoTile



NOTES

Since there are variations in all fired ceramic and natural products, tile and trim supplied for your particular installation may not match samples. Final confirmation should be made from actual tiles and trim prior to installation. Manufactured in accordance with ANSI A137.1 standards.

Not for use on ramps. Water, oil, grease, improper drainage and certain footwear can create slippery conditions. Floor applications expected to be exposed to these conditions require extra caution in product selection.

For additional information refer to "Factors to Consider" at: daltile.com/Factors.

Special consideration needs to be given when installing RevoTile. Please refer to daltile.com/revotile/revotile-tools for more information and official installation instructions.

For more information, visit daltile.com.



- PRE-CONSUMER RECYCLED MATERIALS
- MADE IN THE U.S.A."
- TRU-EDGE"""

 REVEAL IMAGING®

All or select items within this series meet the requirements for these qualifications. For more information, visit daltile.com.

- * Tile component only
- ** Made in the USA with imported material.
- *** 12 x 24 & 6 x 36 sizes only



For warranty details, visit **daltile.com**.

 $\textbf{RAPID} \mathsf{PREP}^{\bowtie}$ Underlayment and $\textbf{RAPID} \mathsf{GROUT}^{\bowtie}$ are required for installation to comply with warranty.

^{*} Matte finish only.



BE PART OF THE

TILE REVOLUTION.

From new construction to a remodel, RevoTile™ is the perfect solution for any project with the beauty and performance of REAL porcelain tile, without the pain.



The Benefit: A revolutionary new flooring solution with the performance of porcelain tile, without the pitfalls of a timeconsuming, messy install or limited access to qualified installers.

- Full Package Program Protected by a Lifetime Warranty Select Access to Patented
- Technology Design
- Execute More Jobs in Less Time



The Benefit: Faster installation with an expanded installer base for keeping projects on time and under budget.

Standard Leveling Requirements (3/16" Over 10 ft / 1/16" Over 1 ft) Install Over Gypsum/Concrete (or Most Other Existing Hard Surfaces) Stocked Inventory Nationwide From The Industry's Largest Tile Distribution Network



The Benefit: Stylish designs in the most desired looks, paired with the perfect accessories to make shopping for floors drama-free.

- DIY Friendly for the Avid Home Improvement Fanatic
- Ultimate Performance and Beauty for a Lifetime
- Premium Installed Product at the Same Cost as Base Grade Tile or Premium LVT




The Benefit: An expanded installer base to utilize seasoned floating floor installers with the opportunity for tile experts to install jobs over twice as fast as traditional tile.

- Minimal Tools / Equipment Less Mess
- Install Over Most Existing Floors
- Finish the Job in 1 Day

The Benefit: Less downtime tearing out and prepping for new tile with this light commercial rated floor, designed to last – but built to accommodate an ever changing world.

- Greater Impact Resistance and
- Breaking Strength Easy to Take Out for Repair
- or Updating LEED Contributing Project Solution



BE PART OF THE TILE REVOLUTION.

