

### Historic Stone, Timeless Design

Embody a classic stone look with Travertine. Historically known for its use in Roman temples and monuments, this durable stone leaves a lasting impression. Travertine's neutral color palette, available in polished and honed finishes, adds a rustic charm to any space. Choose from traditional tile sizes, planks, and a wide array of mosaics.

- CLASSIC STONE
  - Neutral color palette in the brown and cream range
  - Polished, honed, tumbled, and split face finishes available
  - 12 x 12, planks, and wide array of mosaics and decorative trims
- HISTORIC IMPRESSION
  - Makes a statement in any design
  - Well-loved stone through the ages
  - Full of character and rustic charm

STONE











































Cover and above photos feature Petrified Forest Travertine 6 x 36 on the floor. Vanity wall features Glass Horizons" Atlantic Blend 3/4 x random linear mosaic. Shower wall features Glass Horizons" Sky Blue 2-1/2 x 7-3/4 wall tile. Shower floor features River Pebbles Earthy Blend.

FINISHES: POLISHED | HONED | TEXTURED

### **BAJA CREAM T720**



BAJA CREAM T720 16" x 16" & 12" x 12" - Honed



BAJA CREAM T720 12" x 12", 6" x 6" & 4" x 4" Tumbled\*



BAJA CREAM T720 3" x 6" – Tumbled\*



BAJA CREAM T720 3" x 6" Honed\*



BAJA CREAM T720 2" x 12" Chair Rail – Honed





BAJA CREAM T720 2" x 2" Mosaic – Tumbled (12" x 12" Sheet)



BAJA CREAM T720 1" x 2" Split Face Mosaic (12" x 12" Sheet)



BAJA CREAM T720 3/8" x Random Mosaic – Polished, Honed & Split Face (12" x 12" Sheet)



BAJA CREAM T720 Pebble Mosaic Accent – Tumbled (1 sq. ft. coverage)

### **TORREON T711**



TORREON T711 16" x 16" & 12" x 12" - Honed

### SLAB



TORREON T711 1-1/4" (3 cm) & 3/4" (2 cm) – Honed 1-1/4" (3 cm) & 3/4" (2 cm) (Vein-cut) – Polished




TORREON T711 8" x 36" & 6" x 36" (Vein-cut) – Honed \* 12" x 12" (Vein-cut) – Polished



TORREON T711 2" x 12" Chair Rail – Honed



TORREON T711 3/4" x 12" Pencil Rail – Honed



TORREON T711 18" x 20-3/4" Hexagon – Honed



TORREON T711 6" Hexagon mosaic – Honed



TORREON T711

12" x 12", 6" x 6" & 4" x 4" 
Tumbled\*



TORREON T711 3" x 6" - Honed\*



TORREON T711 3" x 6" – Tumbled\*



TORREON T711 1" x 2" Split Face Mosaic (12" x 12" Sheet)



TORREON T711 3/8" x Random Mosaic – Polished, Honed & Split Face (12" x 12" Sheet)



TORREON T711 Modern Linear Mosaic – Polished, Honed & Scraped (12" x 12" Sheet)



TORREON T711 4" x 4", 2" x 4" & 2" x 2" Versailles Pattern Mosaic — Tumbled (1 sq. ft. coverage)



TORREON T711 2" x 2" Mosaic – Tumbled (12" x 12" Sheet)

### FLOOR TILE



IVORY CLASSICO BE10 6" x 6", 4" x 4" & 3" x 6" – Tumbled\* 2" x 2" Tumbled Mosaic (12" x 12" Sheet) 2" x 12" Chair Rail, 1" x 12" Pencil Rail – Honed



LIGHT NOCE BE11 6" x 6", 4" x 4" & 3" x 6" – Tumbled\* 2" x 2" Tumbled Mosaic (12" x 12" Sheet) 2" x 12" Chair Rail, 1" x 12" Pencil Rail – Honed



DURANGO T714 16" x 16" & 12" x 12" - Honedn

### MEDITERRANEAN IVORY T730



MEDITERRANEAN IVORY T730 24" x 24", 12" x 24", 18" x 18" & 12" x 12" - Honed



MEDITERRANEAN IVORY T730 16" x 16", 12" x 12", 6" x 6" & 4" x 4" – Tumbled\*



MEDITERRANEAN IVORY T730 3" x 6" – Honed\*

### SLAB



MEDITERRANEAN IVORY T730 3/4" (2 cm) & 1-1/4" (3 cm) (Cross-cut) – Honed



MEDITERRANEAN IVORY T730 3" x 6" – Tumbled\*



MEDITERRANEAN IVORY T730 2" x 12" Chair Rail – Honed





MEDITERRANEAN IVORY T730 2" x 2" - Tumbled (12" x 12" Sheet)



MEDITERRANEAN IVORY T730 1" x 2" Split Face (12" x 12" Sheet)



MEDITERRANEAN IVORY T730 4"H x 6"L x 6"L Split Face Corner



MEDITERRANEAN IVORY T730 3/8" Random – Polished, Honed & Split Face (12" x 12" Sheet)



MEDITERRANEAN IVORY T730 4" x 12" Split Face

### TURCO CLASSICO T324




TURCO CLASSICO T324 18" x 18" & 12" x 12" - Honed



TURCO CLASSICO T324 1" x 1-7/8" and 3/8" x 3/8" Dots Basketweave Mosaic – Honed (12-3/4" x 12-3/4" Sheet)



TURCO CLASSICO T324 Versailles Pattern Brushed with Chiseled Edges



### SONOMA BE13



SONOMA BE13 12" x 24" & 18" x 18" – Honed and Filled



SONOMA BE13 Versailles Pattern Brushed with Chiseled Edges

### MENDOCINO BE14



MENDOCINO BE14  $24" \times 24",12" \times 24",18" \times 18",12" \times 12" -$  Honed and Filled




MENDOCINO BE14 Versailles Pattern Brushed with Chiseled Edges

### NAPA BE15



NAPA BE15 Versailles Pattern Brushed with Chiseled Edges



### DENALI PEAK TRAVERTINE T195 - PARKSVILLE STONE™ COLLECTION



12" x 24", 12" x 12" & 3" x 6" - Honed



8" x Free Length Pattern – Honed\*



2" x 2" Mosaic – Honed (12" x 12" Sheet)



Victorian Mosaic – Honed (12" x 12" Sheet)



3" x 15" Picket Fence – Honed



### NOCE T311



NOCE T311 12" x 24", 18" x 18" & 12" x 12" - Honed

### SLAB



NOCE T311 3/4" (2 cm) (Cross-cut) – Honed



NOCE T311 16" x 16", 12" x 12", 6" x 6" & 4" x 4" – Tumbled\*



NOCE T311 3" x 6" – Tumbled\*



NOCE T311 2" x 2" Mosaic – Tumbled (12" x 12" Sheet)



NOCE T311 1" x 2" Split Face Mosaic (12" x 12" Sheet)



NOCE T311 3/4" x 12" Pencil Rail – Honed

### **PAREDON**



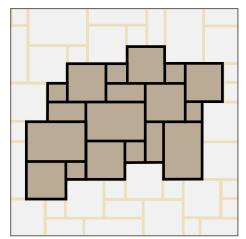
PERUVIAN CREAM TS36 8" x 12", 8" x 8", 8" x 4" & 4" x 4" Tumbled Paredon\* Format Paredon\*




ANDES GRAY TS35 8" x 12", 8" x 8", 8" x 4" & 4" x 4" Tumbled Paredon\* 16" x 24", 16" x 16", 8" x 16" & 8" x 8" Tumbled Large 16" x 24", 16" x 16", 8" x 16" & 8" x 8" Tumbled Large Format Paredon\*



INCA BROWN TS37 8" x 12", 8" x 8", 8" x 4" & 4" x 4" Tumbled Paredon\* 16" x 24", 16" x 16", 8" x 16" & 8" x 8" Tumbled Large Format Paredon\*



PAREDON PATTERN  $8" \times 12"$ ,  $8" \times 8"$ ,  $8" \times 4" & 4" \times 4"*$ (One carton covers 6 sq.ft.) Contents of carton is (1) full pattern.



LARGE FORMAT PAREDON PATTERN  $16" \times 24"$ ,  $16" \times 16"$ ,  $8" \times 16"$  &  $8" \times 8"*$ (One carton covers 8 sq.ft.) Contents of carton is (1/3) of full pattern.

Note: Three cartons of Large Paredon is required to make one complete 24 sq.ft. pattern.

<sup>\*</sup> Product is available only in pre-boxed sets of all four sizes. Individual sizes not sold separately.

#### **DECORATIVE ACCENTS**



WALNUT TS19 4" x 12" Pebble Accent Tumbled



WALNUT TS17
2" x 12" Rope Accent Tumbled



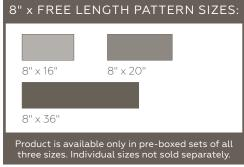
SAND/WALNUT TS12 4" x 12" Diamond Accent Tumbled



SAND/WALNUTTS24 3" x 12" Wide Accent Tumbled

#### NATURAL STONE 8" x FREE LENGTH PATTERN GUIDE





#### NOTES

Natural stone products inherently lack uniformity and are subject to variation in aesthetics (color, shade, finish, etc.) and performance (hardness, strength, slip resistance, etc.). Natural stone products do not meet minimum coefficient of friction thresholds recommended by safety standard setting organizations. No warranties, expressed or implied, relative to merchantability or fitness for a particular purpose are made regarding the natural stone products distributed by Dal-Tile. Check local building codes prior to specification or installation to verify that product technical characteristics comply with required parameters.

The existence and dimensions of a bevel may vary from lot to lot. Be sure to request a sample of the specific lot you are planning to order if the bevel is an important feature of your job.

For additional application and technical information, refer to the "Stone Usage Guide" at daltile.com/sug.





